# Annex - PJLink Specification and Handling Rules for Trademark and Logo

Version 1.00 issued October 4, 2005

Edited by: PJLink Working Group

Issued by: Japan Business Machine and Information System Industries Association (JBMIA) NP Onarimon Bldg., 4th Floor, 3-25-33 Nishi-Shimbashi, Minato-ku, Tokyo 105-0003

## Logo Mark Modes and examples of prohibited marking modes

Be certain to use the original data for accurate reproduction when marking the logo mark. Never scan, copy, cut and paste, trace or perform similar acts from printed matter as otherwise the logo mark mode may be affected.

This document was prepared to complement Japanese document and the Japanese document have a priority to any contents of this document.



Example of prohibition (Adding a graphic element that is not allowed)



Example of prohibition (Using a different typeface for the logo mark)



Example of prohibition (Deforming the logo mark)



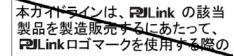
Example of prohibition (Providing larger spacing between logo mark characters)



## Independent Marking of Logo Mark

As a principle, the logo mark should be marked in an accurate form and as an independent graph. Do not compound the logo mark of this Trademark with other trademark or use it in texts.





#### **Dimensions of Logo Mark**

When printing the logo mark in a small size, printing may blot and may impair the logo mark mode. To prevent this, the minimum size of the logo mark is specified.

Logo marks for small sizes are available to prevent blotting of marking when the logo mark is printed or painted in a small size.

PJLink

PJLink<sup>™</sup>

PJLink.

Logo marks in small sizes




PJLink PJLink<sup>™</sup> PJLink。

#### **Examples of Prohibited Logo Mark**

Please refrain from using modes other than those represented by the following prohibition examples when selecting marking colors for the "PJLink" logo type.


As a rule, marking of the mark by a chromatic color other than a designated color is especially prohibited.

Providing an ornament to the logo mark is also prohibited.



#### Background Color of Logo Mark and Examples of Prohibition

The hue and lucidity of the background color cause changes such as weakening the impression of the "PJLink" logo mark and giving an impression that is different from the normal impression. Change positive/negative indication using the following chart, which shows a background color of the place, where the logo mark is indicated, in concentration variations by 10%, as a criterion. This standard is based on black and white color representation. How the logo mark looks sometimes greatly differs depending on the background color. Please examine minutely for each case.



#### Example of prohibition



Example of prohibition (Background in a dark color)



Example of prohibition (Background such as a pattern, design and \_photo that is affected by color and shape)



Example of prohibition (Background such as a pattern, design and photo that is affected by color and shape)

